

Ultra V

HALF-CELL BIFACIAL MODULE


TYPE: STPXXXS - C72/Pmh+

POWER OUTPUT

MAX EFFICIENCY

530-550W

21.3%



Features



High module conversion efficiency

Module efficiency up to 21.3% achieved through advanced cell technology and manufacturing process



Lower operating temperature

Lower operating temperature and temperature coefficient increases the power output



Suntech current sorting process

Up to 2% power loss caused by current mismatch could be diminished by current sorting technique to maximize system power output



Extended wind and snow load tests

Module certified to withstand extreme wind (2400 Pascal) and snow loads (5400 Pascal) *



Excellent weak light performance

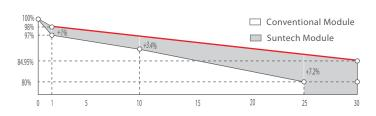
More power output in weak light condition, such as cloudy, morning and sunset



Withstanding harsh environment

Reliable quality leads to a better sustainability even in harsh environment like desert, farm and coastline

Industry-leading Warranty **



- ◆ First year power degradation: 2%
- ◆ Annual degradation: 0.45%
- ◆ Product warranty: 12 years
- ♦ linear warranty: 30 years

Certifications and Standards

IEC 61730 IEC 61215 SA 8000 Social Responsibility Standards ISO 9001 Quality Management System ISO 14001 Environment Management System ISO 45001 Occupational Henlth and Safety IEC TS 62941 Guideline for module design qualification and type approval













^{*} Please refer to Suntech Standard Module Installation Manual for details. ** Please refer to Suntech Limited Warranty for details.





Mechanical Characteristics

Monocrystalline silicon 182 mm
144 (6 × 24)
2278 × 1134 × 30 mm (89.7 × 44.6 × 1.2 inches)
32.0 kgs (70.5 lbs.)
2.0+2.0 mm (0.079+ 0.079inches) semi-tempered glass
4.0 mm², (-) 350 mm and (+) 160 mm in length or customized length
IP68 rated (3 bypass diodes)
-40 °C to +85 °C
1500 V DC (IEC)
25 A
0/+5 W
(70 ± 5)%
Packaging box dimensions (mm): 2310×1120×1255 Packaging box weight (kg): 1202 36 Pieces per pallet 720 Pieces per container / 40 ' HC

For tracker installation, please turn to Suntech for mechanical load information.

1134 [4.4.6]:2[0.08] 1093 [4.3.0]:2[0.08] 4-05.1[00.2] Grounding holes 4-10x7[0.35x0.35] Mounting slots (Tracker) Rear View) Section A-A Section B-B Note:mm[[inch]

Electrical Characteristics

Module Type	STP 550 S-0	C72/Pmh+	STP 545 S-	C72/Pmh+	STP 540 S-	C72/Pmh+	STP 535 S-	C72/Pmh+	STP 530 S-	C72/Pmh+
Testing Condition	STC	NMOT	STC	NMOT	STC	NMOT	STC	NMOT	STC	NMOT
Maximum Power (Pmax/W)	550	415.0	545	411.5	540	408.0	535	404.3	530	400.6
Optimum Operating Voltage (Vmp/V)	42.05	38.9	41.87	38.7	41.75	38.6	41.57	38.4	41.39	38.2
Optimum Operating Current (Imp/A)	13.08	10.67	13.02	10.63	12.94	10.58	12.87	10.53	12.81	10.47
Open Circuit Voltage (Voc/V)	49.88	46.9	49.69	46.7	49.54	46.5	49.39	46.4	49.24	46.3
Short Circuit Current (Isc/A)	14.01	11.22	13.96	11.18	13.89	11.13	13.83	11.08	13.76	11.02
Module Efficiency (%)	21	1.3	21	1.1	20).9	20).7	20	0.5

STC: Irradiance 1000 W/m², module temperature 25 °C, AM=1.5; NMOT: Irradiance 800 W/m², ambient temperature 20 °C, AM=1.5, wind speed 1 m/s; Tolerance of Pmax is within +/- 3%;

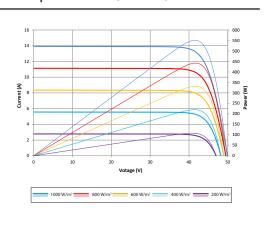
Different Rearside Power Gain Reference to 5405 Front

Rearside Power Gain	5%	15%	25%
Maximum Power at STC (Pmax)	567.0	621.0	675.0
Optimum Operating Voltage (Vmp/V)	41.8	41.8	41.9
Optimum Operating Current (Imp/A)	13.59	14.88	16.18
Open Circuit Voltage (Voc/V)	49.5	49.5	49.6
Short Circuit Current (Isc/A)	14.58	15.97	17.36
Module Efficiency (%)	21.9	24.0	26.1

Temperature Characteristics

Nominal Module Operating Temperature (NMOT)	42 ± 2 °C
Temperature Coefficient of Pmax	-0.34%/°C
Temperature Coefficient of Voc	-0.26%/°C
Temperature Coefficient of Isc	0.050%/°C

Graphs Current-Voltage & Power-Voltage (5505)



Information on how to install and operate this product is available in the installation instruction. All values indicated in this data sheet are subject to change without prior announcement. The specifications may vary slightly. All specifications are in accordance with standard EN 50380. Color differences of the modules relative to the figures as well as discolorations of/in the modules which do not impair their proper functioning are possible and do not constitute a deviation from the specification.